AI TOOLS FOR TECHNICAL WRITERS

George Bina, Oxygen XML Editor

george@oxygenxml.com

@georgebina

Evolution of TC, 2023

© 2023 Syncro Soft SRL. All rights reserved.









About me

#xml #oxygenxml #syncrosoft #opensource #jing #ditaot #dance #tango



Overview

- Is Al ready for technical documentation?
- Oxygen Al Positron Assistant
 - Al actions
 - Preview changes
 - Refine with chat
 - Chat
 - Use editor variables to expand selection or document content
 - Save as favorites for easy reuse
 - Processing
 - Al-based XPath extension functions
 - Schematron checks and quick-fixes
 - Al-fixes
 - Refactoring actions
 - Development
 - Generate code for Schematron, XSLT, XML Schema, etc.
 - Activity
 - All interactions are logged in the Al Activity view
- What's next?
 - Al documentation chat demo



Is Al ready for tech docs?



Is AI ready for tech docs?

Productivity/helper tool for technical writers
Insight into technical documentation information



Oxygen Al Positron Assistant

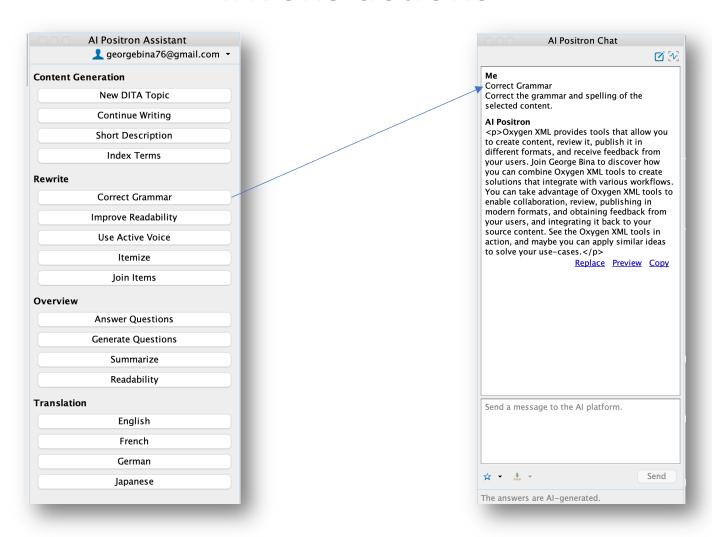
https://blog.oxygenxml.com/topics/ai_positron.html



Al actions

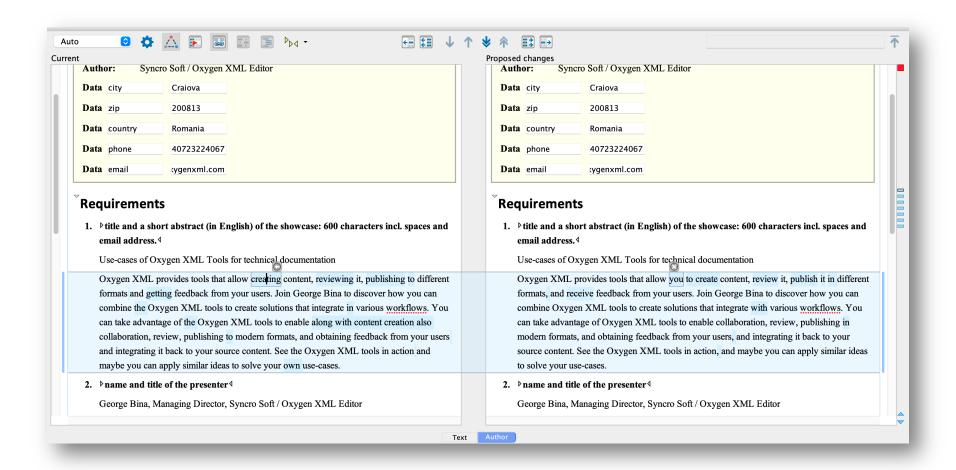


Invoke actions



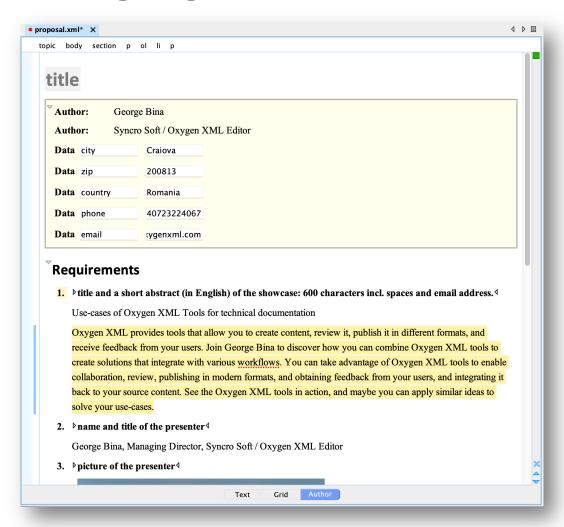


Preview proposed changes



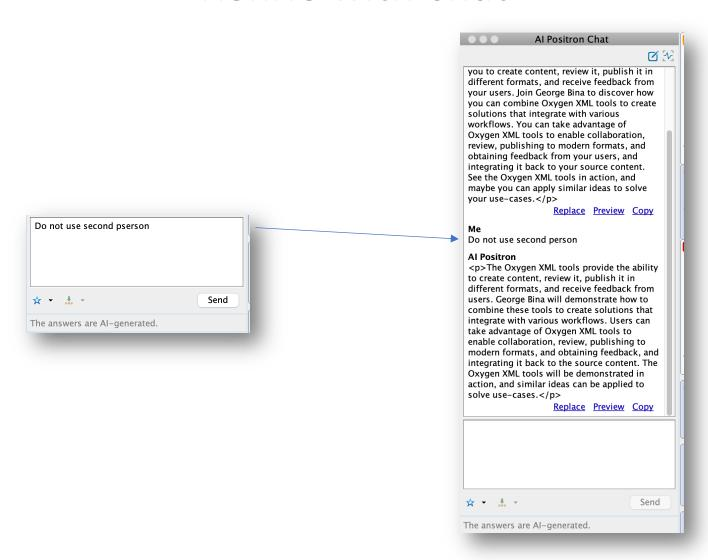


Highlight action result



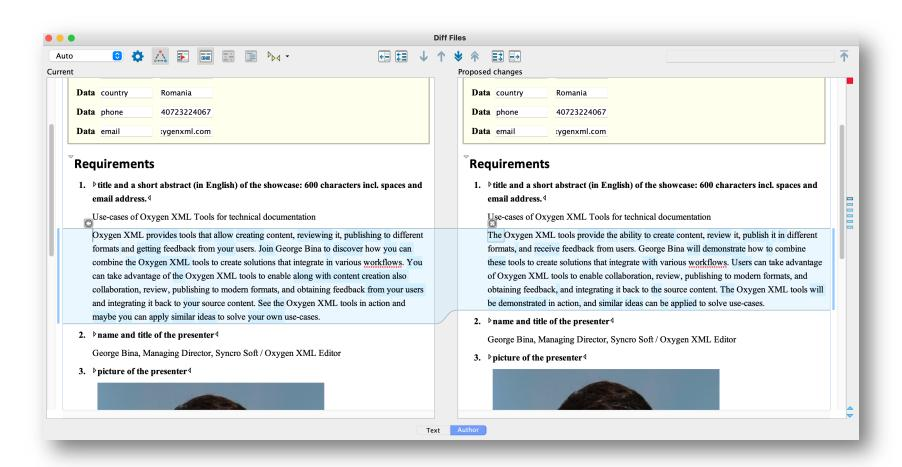


Refine with chat



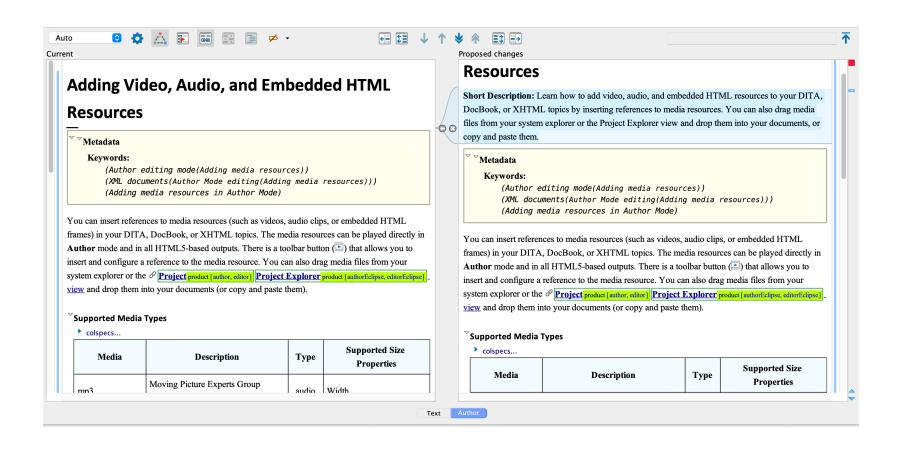


Refine with chat - preview





Generated short descrtiption





New chat



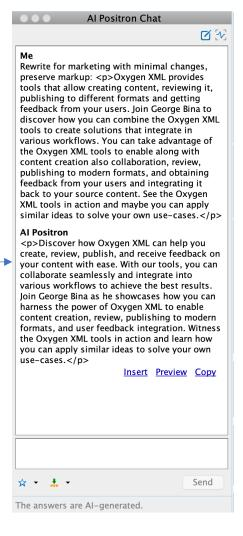
Chat

- Just start a discussion and use the results
 - use \${selection} to refer to the current selection
 - use \${document} to refer to the current document



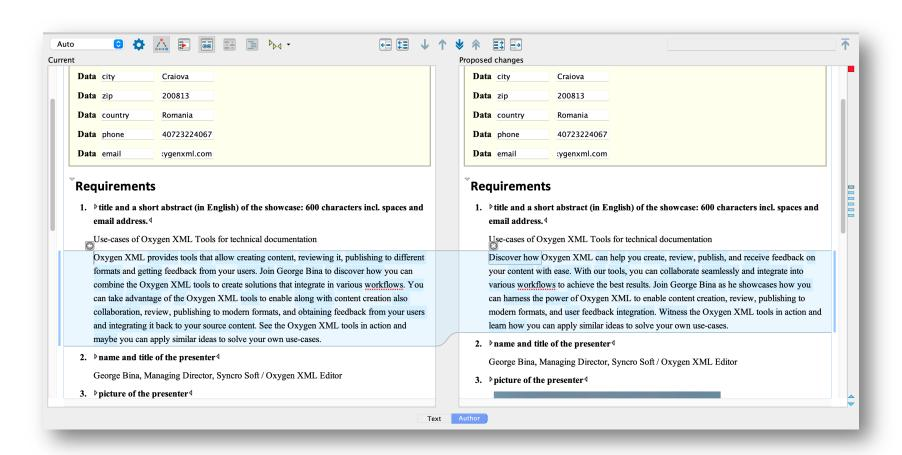
Invoke chat on selection







Preview chat result





Favorites

• 0 0	Add to favorites
	Name: Rewrite for marketing
	Cancel OK
	Rewrite for marketing with minimal changes, preserve markup: \${selection}
×	☆ ▼ ▼ Send

×	Remove from favorites	review Copy
	multiple rewrite test 1	
	summarize	
	improve grammar test	
	Rewrite for marketing	al changes,
*	Clear favorites	
☆ ▼	<u>.</u>	Send



Processing



XPath AI functions

- ai:transfrom-content(instruction, content)
- ai:verify-content(instruction, content)

Namespace: http://www.oxygenxml.com/ai/function

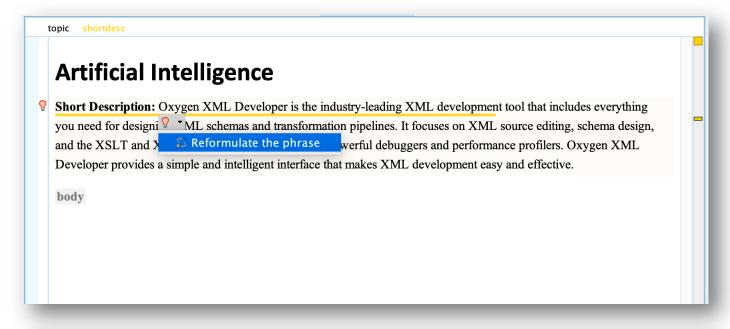


Schematron checks and quick-fixes

```
sch:schema
1 <?xml version="1.0" encoding="UTF-8"?>
2 ¬ <sch:schema xmlns:sch="http://purl.oclc.org/dsdl/schematron"
        xmlns:sqf="http://www.schematron-quickfix.com/validator/process" queryBinding="xslt2"
        xmlns="http://www.w3.org/1999/xhtml">
        <sch:ns uri="http://www.oxygenxml.com/ai/function" prefix="ai"/>
        <sch:pattern>
            <sch:rule context="shortdesc">
                <sch:report test="count(tokenize(.,'\s+')) > 50" sqf:fix="rephrase" role="warn">
8 🔻
                    The description must contain less than 50 words.</sch:report>
                <sqf:fix id="rephrase">
10 🗢
                    <saf:description>
11 🗢
                         <sqf:title>Reformulate the phrase</sqf:title>
12
13
                    </sqf:description>
                    <!-- Href value -->
14
                    <sqf:user-entry name="userInput" default="'Reformulate phrase to contain less than 50 words'">
15 🔻
                         <sqf:description>
16 🔻
                             <sqf:title>How to correct:</sqf:title>
17
                         </sqf:description>
18
19
                    </sqf:user-entry>
20
                    <sqf:replace match="text()" select="ai:transform-content($userInput, .)"/>
                </saf:fix>
21
            </sch:rule>
22
        </sch:pattern>
23
24
    </sch:schema>
25
```



Apply the quick fix



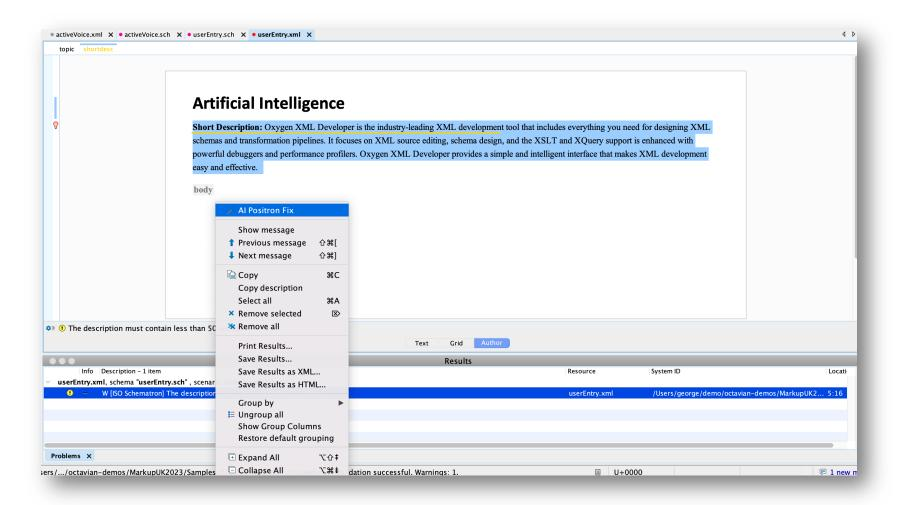
Artificial Intelligence

Short Description: Oxygen XML Developer is a tool for XML development, which includes designing XML schemas and transformation pipelines. It has XML source editing, schema design, and enhanced XSLT and XQuery support with debuggers and performance profilers. It has a simple and intelligent interface.

body

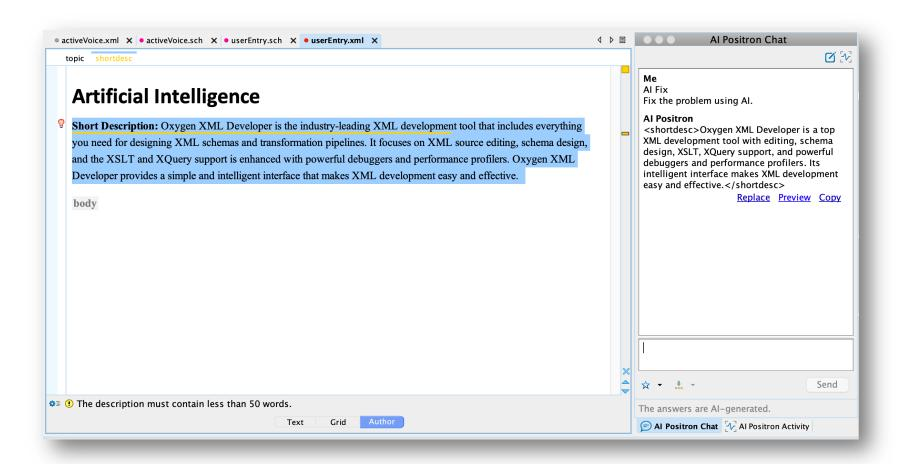


Al fixes



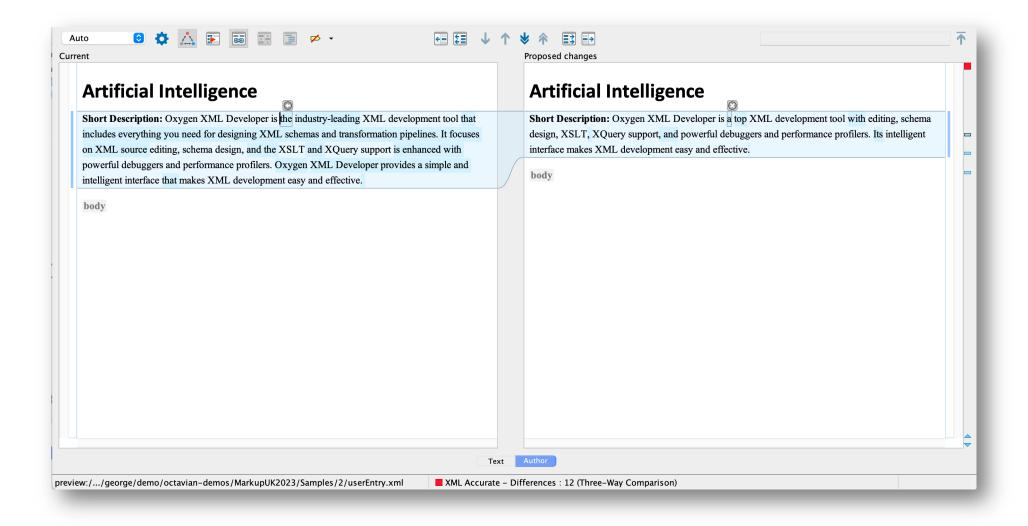


Proposed Al fix





Preview Al fix





Refactoring operations

 Use the AI XPath functions from refactoring XSLT and XQuery scripts

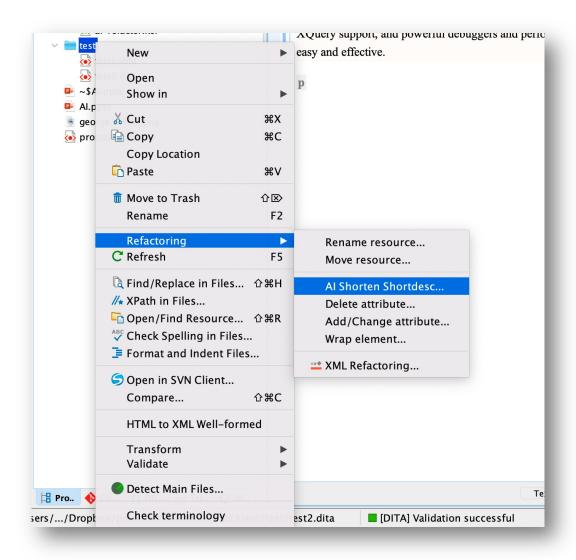


Sample XSLT refactoring operation

```
xsl:stylesheet
1 <?xml version="1.0" encoding="UTF-8"?>
2 2 <xsl:stylesheet, xmlns:xsl="http://www.w3.org/1999/XSL/Transform"</pre>
        xmlns:xs="http://www.w3.org/2001/XMLSchema"
        exclude-result-prefixes="xs ai"
4
        version="2.0" xmlns:ai="http://www.oxygenxml.com/ai/function">
5
        <xsl:template match="node() | @*">
            <xsl:copy>
7 🔻
                <xsl:apply-templates select="node() | @*"/>
            </xsl:copy>
        </xsl:template>
10
11
        <xsl:template match="shortdesc[count(tokenize(.,'\s+')) > 10]">
12 🔻
            <shortdesc>
13 🔻
                <xsl:value-of select="ai:transform-content('Reformulate phrase to be less that 10 words', .)"/>
14
15
            </shortdesc>
        </xsl:template>
16
    </xsl:stylesheet>
```

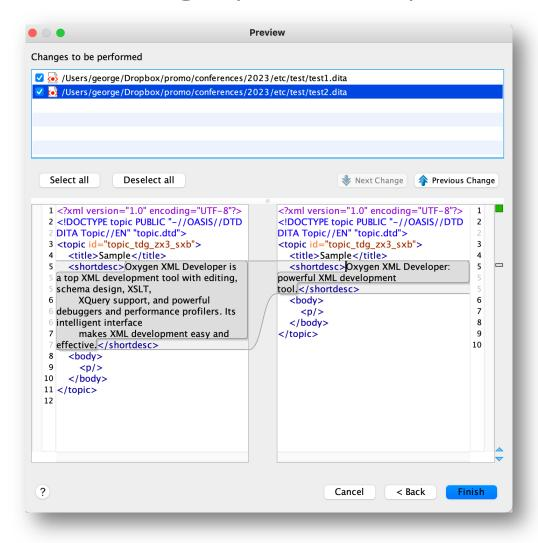


Invoke refactoring operation on a folder





Refactoring operation preview

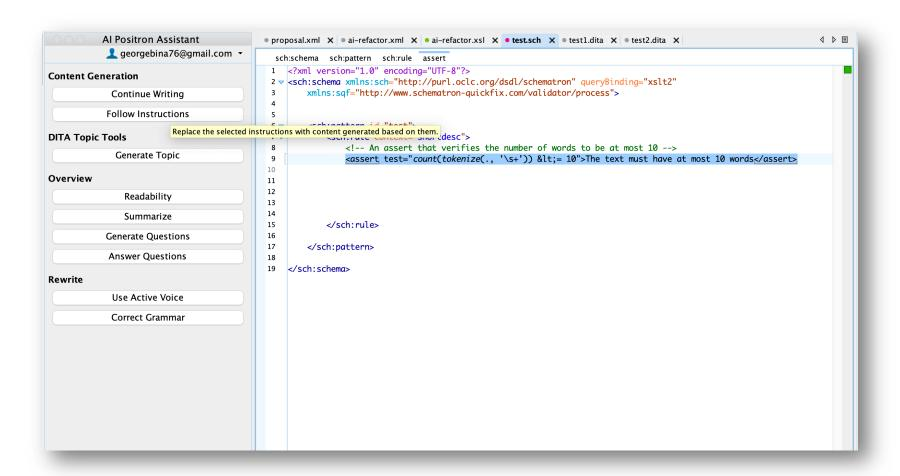




Development



Generate Schematron, XSLT, XSD code





Activity



Al Positron Activity view

```
Al Positron Activity
      </row>
    </thead>
    <row>
        <entry>Chrysanthemum</entry>
         <entry>perennial</entry>
        <entry>well drained</entry>
      <row>
         <entry>Gardenia</entry>
         <entry>perennial</entry>
        <entry> </entry>
      </row>
      <row>
        <entry>Gerbera</entry>
         <entry> </entry>
        <entry>sandy, well-drained</entry>
      </row>
        <entry>Iris</entry>
         <entry> </entry>
        <entry> </entry>
      </row>
    </tgroup>
Short Description
Action cancelled by user.
Short Description
<shortdesc>Learn how to add video, audio, and embedded HTML resources to your DITA, DocBook,
or XHTML topics by inserting references to media resources. You can also drag media files from
your system explorer or the Project Explorer view and drop them into your documents, or copy and
paste them.</shortdesc>
<shortdesc>Oxygen XML Developer is a top XML development tool with editing, schema design,
XSLT, XQuery support, and powerful debuggers and performance profilers, its intelligent interface
makes XML development easy and effective. </shortdesc>

    □ Al Positron Chat  Al Positron Activity
```



What's next?

More actions, improved workflows, new visualizations
Support multiple LLM providers
Integrated chat for searching documentation

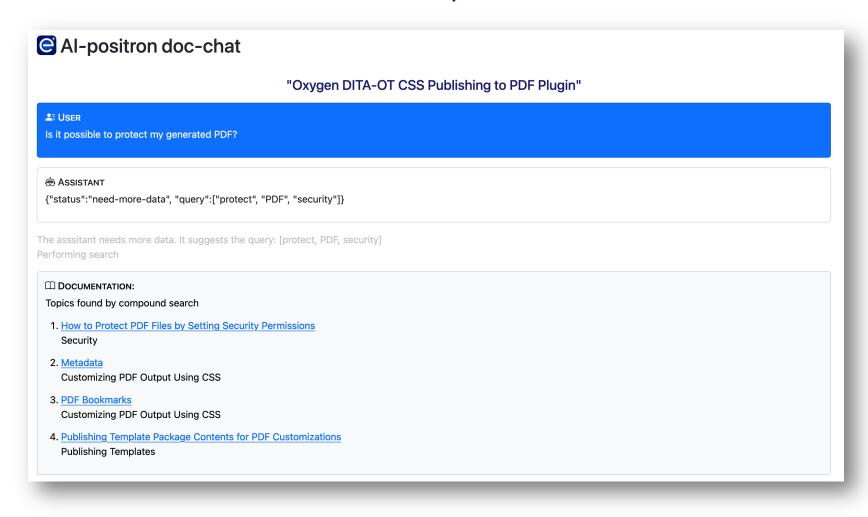


Al documentation chat

- Based on combined semantic and keyword search
- As a Chat GPT plugin



Search phase



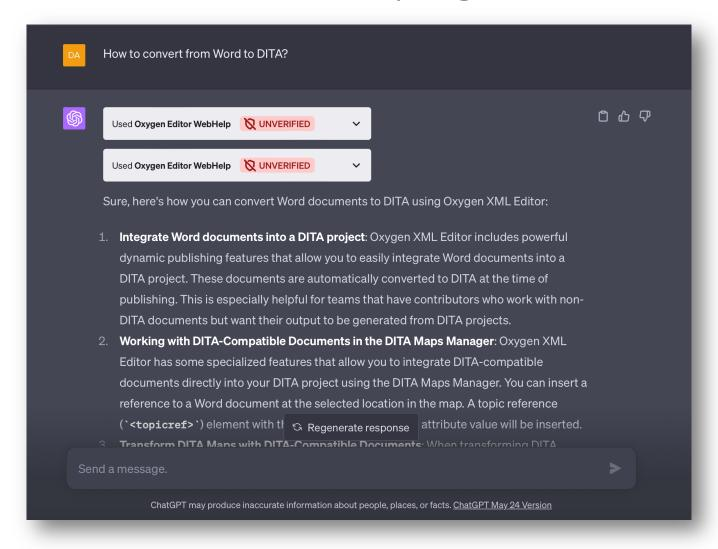


Provide answer

1 How to P	rotect PDF Files by Setting Security Permissions
Security	State 1 of 1 in the stay octaining octaining in the state of the state
2. Metadata	
	ing PDF Output Using CSS
3. PDF Book	c <mark>marks</mark>
Customiz	ing PDF Output Using CSS
4. Publishin	g Template Package Contents for PDF Customizations
Publishin	g Templates
ASSISTANT	
	sible to protect your generated PDF by setting security permissions. You can restrict access to the document and limit actions such as printing and copying. I use the following parameters:
	rity.owner.password: Set an owner password for full permissions.
	rity.user.password: Set a user password for restricted access.
• pdf.secu	rity.restrict.print: Set to 'yes' to restrict users from printing.
• pdf.secu	rity.restrict.copy: Set to 'yes' to restrict users from copying content.
Documentati	ion source: How to Protect PDF Files by Setting Security Permissions
ne assistant i	s sure about the response.
≗ ≣ USER	
Send Stop	o Clear

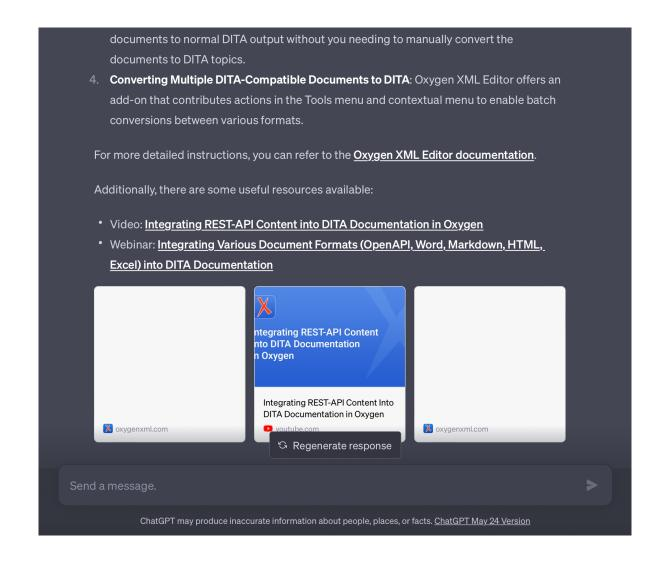


Chat GPT plugin





Results with links





Thank you!

George Bina
george@oxygenxml.com
georgebina